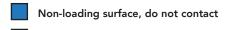




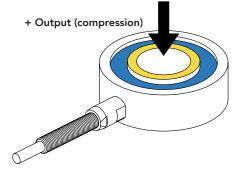
FEATURES

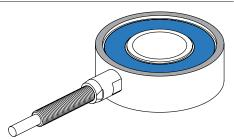
- Fast response time
- Robust strain relief
- Compatible in load washer applications
- Offered in a variety of capacities and inner diameters
- Low power consumption



Active End







SPECIFICATIONS	
PERFORMANCE	
Nonlinearity	±0.5% of RO
Hysteresis	±0.5% of RO
Nonrepeatability	±0.5% of RO
ELECTRICAL	
Rated Output (RO)	1.5 mV/V (100 lb) 2 mV/V (250–5000 lb) nom
Excitation (VDC or VAC)	18 max
Bridge Resistance	700 Ohm nom
Insulation Resistance	≥500 MOhm @ 50 VDC
Connection	#26 AWG, 4 Conductor, Braided Shielded Teflon Cable, 10 ft [3m] long
Wiring/Connector Code	WC1
MECHANICAL	
Weight (approximate)	3.5 oz [99 g]
Safe Overload	150% of RO
Deflection	0.002 in [0.05 mm] nom
Material	17-4 PH stainless-steel
IP Rating	IP64
TEMPERATURE	
Operating Temperature	-60 to 200°F (-50 to 93°C)
Compensated Temperature	60 to 160°F (15 to 72°C)
Temperature Shift Zero	±0.005% of RO/°F (0.01% of RO/°C)
Temperature Shift Span	±0.005% of Load/°F (0.01% of Load/°C)
CALIBRATION	
Calibration Test Excitation	10 VDC
Calibration (standard)	5-pt Compression
Shunt Calibration Value	150 kOhm (100 lb) 100 kOhm (500–5000 lb)
CONFORMITY	
RoHS	EU 2015/863
CE	EN55011; EN61326-1







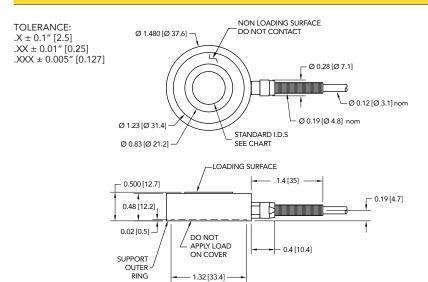






Model LTH350 2

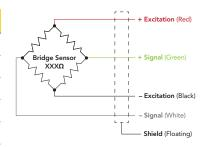
DIMENSIONS inches [mm]



INNER DIAMETER (Actual)		
ID	Dimension $^{+0.01}_{-0.00} \begin{bmatrix} +0.25 \\ -0.00 \end{bmatrix}$	
1/4	0.259 [6.58]	
5/16	0.322 [8.18]	
3/8	0.384 [9.75]	
7/16	0.447 [11.35]	
1/2	0.509 [12.93]	
9/16	0.572 [14.53]	
5/8	0.634 [16.10]	

Note: While torquing bolts, high tension forces will occur during installation, which could result in overloading the sensor. FUTEK recommends connecting the sensor to a system in order to monitor the applied forces. FUTEK is not liable or responsible for the mishandling of the sensor during installation.

WIRING CODE (WC1 WITH SHIELD)			
RED	+ EXCITATION		
BLACK	– EXCITATION		
GREEN	+ SIGNAL		
WHITE	– SIGNAL		
SHIELD	FLOATING		



CAPACITIES	5		
ITEM #	lb	N	Nominal ID
FSH04559	5000	22240	1/4 in [6.35 mm]
FSH04560	5000	22240	5/16 in [7.94 mm]
FSH04561	100	445	3/8 in [9.53 mm]
FSH04562	250	1112	3/8 in [9.53 mm]
FSH04563	1000	4448	3/8 in [9.53 mm]
FSH04564	2000	8896	3/8 in [9.53 mm]
FSH04565	5000	22240	3/8 in [9.53 mm]
FSH04566	100	445	7/16 in [11.1 mm]
FSH04567	500	2224	1/2 in [12.7 mm]
FSH04568	1000	4448	1/2 in [12.7 mm]
FSH04569	2000	8896	1/2 in [12.7 mm]
FSH04570	3000	13345	1/2 in [12.7 mm]
FSH04571	5000	22240	1/2 in [12.7 mm]
FSH04572	3000	13345	9/16 in [14.29 mm]
FSH04573	100	445	5/8 in [15.88 mm]
FSH04574	250	1112	5/8 in [15.88 mm]
FSH04575	500	2224	5/8 in [15.88 mm]
FSH04576	1000	4448	5/8 in [15.88 mm]
FSH04577	2000	8896	5/8 in [15.88 mm]
FSH04578	3000	13345	5/8 in [15.88 mm]
FSH04579	5000	22240	5/8 in [15.88 mm]
FSH04580	3000	13345	3/8 in [9.53 mm]

Drawing Number: FI1443-D

FUTEK reserves the right to modify its design and specifications without notice. Please visit $\underline{www.futek.com/salesterms}$ for complete terms and conditions.

10 Thomas, Irvine, CA 92618 USA

Tel: (949) 465-0900











